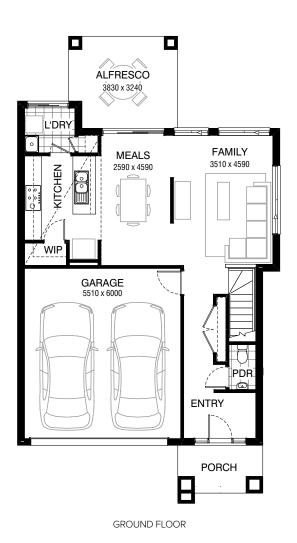
Fits min lot width Fits min lot depth 10.5m 21.0m

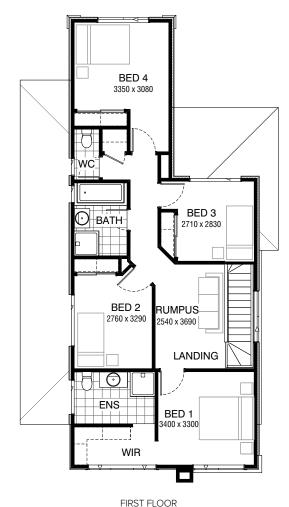
Total squares 22.1sq

**△**4

₾ 2.5







#### FIRST FLOOR

#### FLOORPLAN OPTIONS

#### Facades available:

Condor, Matisse, Monet

Overall home width

Overall home length

16.43m

| Residence | 152.1m <sup>2</sup> | 16.4sq |
|-----------|---------------------|--------|
| Garage    | 35.8m <sup>2</sup>  | 3.9sq  |
| Porch     | 5.2m <sup>2</sup>   | 0.6sq  |
| Alfresco  | 12.0m <sup>2</sup>  | 1.3sq  |
| Total     | 205.1m <sup>2</sup> | 22.1sq |

Listed details based on Condor façade floorplan (illustrated)

Fits min lot width Fits min lot depth

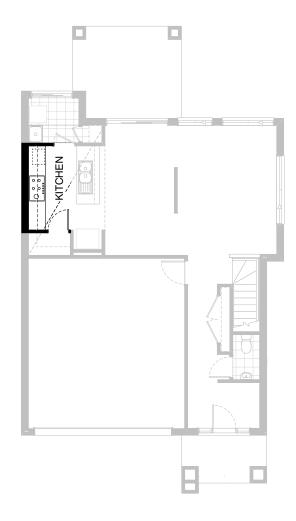
10.5m 21.0m

**FLOORPLAN OPTIONS** 

**△**4

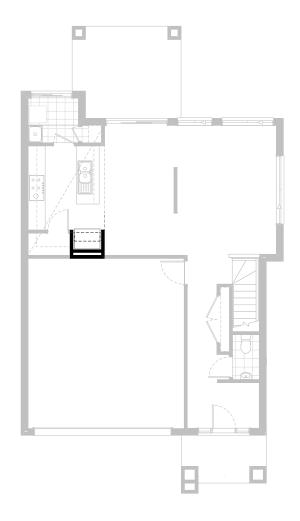
€ 2.5





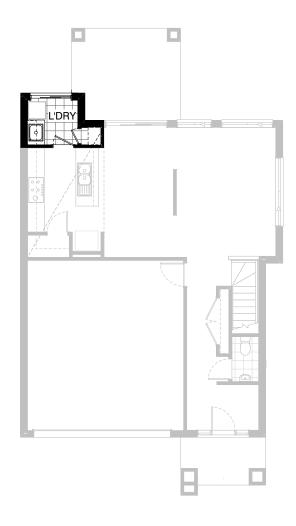
# Option K-1

Provide Kitchen upgrade with:
1no. MW provision with pot draw,
2no. 350mm base cabinets,
1no 900mm underbench oven with retractable rangehood,
1no 900mm cooktop,
1no. 600mm base cabinet,
2no. 600mm overhead cupboards,
2no 350mm overheads cupboard,
1no 450mm drawer,
1no. 900mm base cabinet,
1no DW provision.



Option K-2

Provide Kitchen Upgrade with laminated open shelf above refrigerator space,



# **Option LD-1**

Provide Laundry upgrade with: 1no. 800mm base cabinet, 1no. 800mm overhead cupboard adjust tiled splashback and bench top to suit.

Fits min lot width Fits min lot depth

10.5m 21.0m

**FLOORPLAN OPTIONS** 

**△**4

₾ 2.5





# **Option ENS-1**

Provide Ensuite Option with 1200mm x 900mm polymarble shower base 1282mm vanity unit with 2no. basins

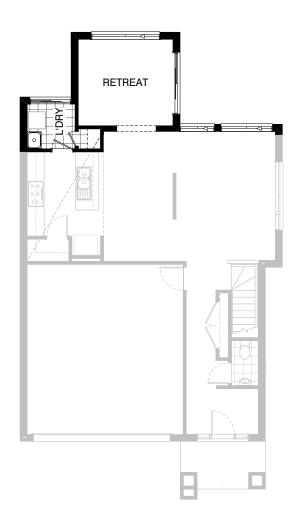


10.5m 21.0m

**△**4

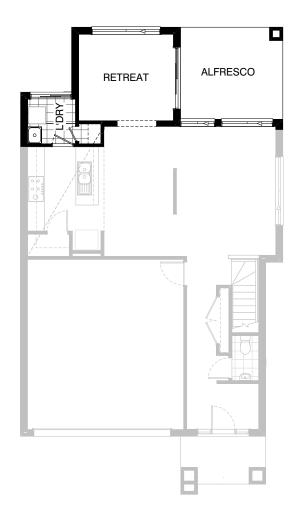






## **Option IP1-1 GF**

Provide retreat option in lieu of standard alfresco.
Relocate window in family area over by 120mm,
Relocate 1no sliding door from meals area to retreat area,
Provide 1no. 514mm x 2410mm aluminium sliding window,
Increase the depth of linen cupboard within laundry by 80mm.



## **Option IP1-2 GF**

Provide retreat & alfresco option in lieu of standard.
Relocate window in family area over by 120mm,
Relocate 1no sliding door from meals area to retreat area.
1no. 514mm x 2410mm aluminium sliding window
Increase the depth of linen cupboard within laundry by 80mm
Note - Only suitable for a 22m deep block to comply with SLHC POS

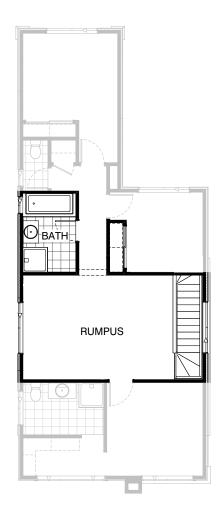
Fits min lot width Fits min lot depth

10.5m 21.0m

**△**4

₾ 2.5





## **Option IP1-3 FF**

Provide larger rumpus option by removing bedroom 2. Remove all splay walls and adjust bed 3 robe. adjust window in rumpus by 120mm Increase width of bathroom by 290mm